	Model Purchased	Occupation 975,000 - \$150,000 - \$151,000 - Above	Gender: ☐ Male ☐ Female Education: ☐ High School ☐ College ☐ Masters Household Income: ☐ \$0 - \$30,000 ☐ \$31,000 - \$75,000
--	-----------------	--	---

Phone Numbe

LIMITED WARRANTY

REGISTER

YOUR

PRODUCT

TODAY!

You'll activate your warranty, and Registration Card must be compl

ty, and your privacy is assured. Jus completely filled out and returned

st fill out this car I to Vollara, LLC

d and fax to n order to a

activate this limited

(276) 645-2930, or

mail it to

Warranty/Replacement

₽

Mailing Addres

WHAT IS COVERED BY THIS WARRANTY

We warrant the FreshAir Personal to the consumer, subject to the conditions below, against defects in workmanship or material, provided that the product is returned to a service location within ninety (90) days of date of purchase.

MAINTENANCE REQUIREMENTS

This warranty is expressly conditioned upon proper operation. cleaning and maintenance, all in accordance with the User's Manual. Failure to meet any of these requirements will void this warranty. Servicing of your FreshAir Personal by parties other than our authorized representative and/or using parts other than genuine parts will also void this warranty.

HOW TO OBTAIN WARRANTY SERVICE

Customer must contact Vollara Customer Service or their Independent Business Owner and provide proof of purchase within the above time period. We will repair or replace and return the product, without charge and within a reasonable period of time, subject to the conditions in the above paragraphs. if its examination shall disclose any part to be defective in workmanship or material. If we, in our discretion, are unable to repair the product after a reasonable number of attempts. we will provide either a refund of the purchase price or a replacement unit, at the company's option.

WHAT IS NOT COVERED BY THIS WARRANTY

This product is intended for personal use only. Ordinary wear and tear shall not be considered a defect in workmanship or material. These warranties do not apply for loss or damage caused by accident, fire, abuse, misuse, improper installation, modification, misapplication, commercial use, or by any repairs other than those provided by our authorized Service Center.

UNAUTHORIZED CHANNELS

Vollara products are authorized for sale through Vollara Independent Business Owners only. Warranties are voided if a product is purchased through unauthorized channels - this includes websites that are not authorized to use Vollara's trademarked names, images and logos as well as Internet auction sites (e.g. ebay and Craigslist). The only approved Internet presence for Vollara products is www.vollara.com. To confirm warranty coverage prior to purchasing a product, contact Vollara at 800 989 2299

EXCLUSION OF OTHER WARRANTIES AND CONDITIONS

EXCEPT AS PROVIDED HEREIN, WE MAKE NO REPRESENTATION OR WARRANTY OF ANY KIND, ALL OTHER

WARRANTIES OF ANY KIND, EXPRESS OR IMPLIED, ARE HEREBY EXPRESSLY DISCLAIMED. INCLUDING ANY IMPLIED WARRANTY OF MERCHANTABILITY OR FITNESS FOR A PARTICUL AR PURPOSE

LIMITATION OF LIABILITY FOR SPECIAL, INCIDENTAL. OR CONSEQUENTIAL DAMAGES

WE SHALL NOT IN ANY CASE BE LIABLE FOR SPECIAL. INCIDENTAL OR CONSEQUENTIAL DAMAGES ARISING FROM BREACH OF EXPRESSED OR IMPLIED WARRANTIES. CONDITIONS, GUARANTEES OR REPRESENTATIONS, BREACH OF CONTRACT, NEGLIGENCE OR ANY OTHER LEGAL THEORY. Such excluded damages include, but are not limited to, loss of profits or revenue, and loss of the use of the products.

FOR U.S. APPLICATION ONLY

This warranty gives you specific legal rights, and you may also have other rights which vary from state to state. Some states do not allow limitations on warranties, or on remedies for breach. In such states, the above limitations may not apply to you.

FOR CANADIAN APPLICATION ONLY

Exclusion of Subsequent Owners: Except as otherwise required by applicable legislation, this warranty is not transferable. This warranty gives you specific legal rights and you may also have other rights which vary from province to province. Some provinces and territories do not allow limitations on warranties. or on remedies for breach. In such provinces or territories, the above limitations may not apply to you.

If any provision of this warranty or part thereof is held by a court of competent jurisdiction to be invalid, illegal, or unenforceable, the validity, legality and enforceability of the remaining provisions or parts thereof will not in any way be affected or impaired within the jurisdiction of that court. This entire warranty shall continue to be valid, legal and enforceable in any jurisdiction where a similar determination has not been made.

This warranty is provided by Vollara, LLC 300 East Valley Drive Bristol VA 24201

SERVICE

Every effort is made to ensure customers receive an up-to-date instructions manual on the use of our products; however, from time to time, modifications to our products may make the information contained herein subject to alteration. For the latest information, please visit our web site.

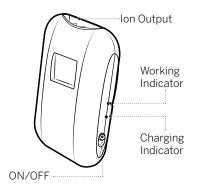
FRESH PFRSONAL ANYWHERE, EVERYWHERE USER'S MANUAL CAUTION: Read manual carefully for proper procedures and operation.

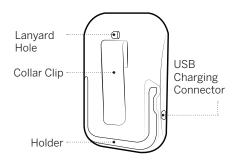
- · Strong ionic wind with ion output at 6 million/cm3
- · Can be worn around neck or clipped on collar
- · Built-in lithium battery with USB charging connector



INTRODUCTION

Meet your FreshAir Personal





SPECIFICATIONS

MODEL	A1017A
Rated Voltage	3VDC
Power Consumption	<0.03W
Size	3.8 x 2.2 x 1 in 83.8 x 55.6 x 25.4 mm
Net Weight	50 +/- 5g
Ion Output	6 million/cm ³
Ozone Output	<0.02 ppm
Design Life	97600 Hours
Power	Lithium Battery

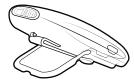
INSTRUCTIONS

Please charge the battery 4 - 6 hours prior to use.

Use the stainless steel clip to fasten the FreshAir Personal to your collar, or use the included strap to wear around your neck.



Angle the FreshAir Personal toward your face and head for maximum effectiveness.



CHARGING INSTRUCTIONS

Connect the device to a power outlet using the USB cable and power adapter that came with the device.

OR

Connect the device directly to a USB port on your computer (not an external keyboard) using the USB cable that came with the device. **Note:** Your computer must be turned on and not in sleep or standby mode; otherwise, the battery may drain instead of charge.

OR

Connect the device to an externally-powered USB hub.

2. When the battery has reached full charge, the RED indicator will turn off

TROUBLESHOOTING

Battery does not charge

- 1. Verify that the outlet being used is working.
- 2. Try another USB power adapter if available.
- If no other USB power adapter is available, try connecting to a high-power USB 2.0 port (not a keyboard). The computer must be turned on and not in sleep or standby mode.
- 4. Try another USB cable if available.

Note: No user serviceable parts inside.

REGISTER YOUR NEW PURCHASE

CONFIRM YOUR WARRANTY - Your prompt product registration confirms your right to the protection available under the terms and conditions of your warranty.

PROTECT YOUR PRODUCT - We will keep information such as: model # and date of purchase of your new product on file to help you refer to this information in the unlikely event you require replacement parts or need to file an insurance claim for loss or theft.

Complete other side, detach, and mail or fax your registration today.

AP_OM_65·00496C_VA·00894_0217